

Process Events for the Life Science Industry

Information Model Concept on OPC UA for Alarms and Audit Trails

February 2024

A Concept Paper by the ISPE Pharma 4.0[™] Plug & Produce Working Group

Abstract

Plug & play in general describes a piece of equipment that is ready to use upon connecting to a computer without any configuration, like a home printer. Plug & Produce has the same vision for manufacturing and aims to enable straightforward integration of new production equipment or a device to substitute or adapt assembly line parts.

Concepts like OPC UA and Modular Type Package (MTP) are the groundwork for the standardization of interfaces and data formats for shop floor manufacturing equipment to enable Plug & Produce. However, current standards focus either on technical integration concepts or information structures. To fully realize Plug & Produce, technical integration, information structure, and biopharmaceutical-specific elements and documentation need to be in place.

This Concept Paper proves that a standard model within OPC UA Alarms and Conditions (OPC UA Part 9) can be leveraged to realize Plug & Produce for exchanging pharmaceutical alarms and audit trails between OT manufacturing equipment and Orchestration Platforms or IT Services like EBR or Historian.

Discussion of proprietary technologies is included to convey practical information to the readers. In no way does this Concept Paper endorse or promote the use of these items.

Acknowledgements

This Concept Paper represents the outcome of work done by the members of Workstream 1 – End-to-End Connectivity – of the ISPE Pharma 4.0[™] "Plug & Produce" Working Group as well as experiences and input from the individuals listed and does not reflect the views of any one individual or company.

Document Authors

Matthias Arnold	AixEngineers	Germany
Jouni Aro	Prosys OPC Ltd	Finland
Florian Bruck	Rockwell Automation GmbH	Germany
Rod Hoffman	AstraZeneca	USA
Stefan Krauss	Siemens	Germany
Heiko Lamers	Inmation/Aspentech	Germany
Giuseppe Menin	COPA-DATA	Italy
Klaus Sauermann	Koerber Software (Werum IT Solutions GmbH)	Germany
Rolf Helge Traut	Takeda Pharmaceuticals	Switzerland

Table of Contents

1	Intro	oduction	4
2	Data	a Integration between Shopfloor and IT Systems: Current Status	4
	2.1	Typical Use Case: Integration between Production Equipment and an	
		Electronic Batch Record or Historian	4
	2.2	Classical Approaches	6
	2.3	Some Examples of Modern Approaches	7
3	Sug	gested ISPE Approach	
	3.1	Introduction to OPC Unified Architecture (OPC UA)	9
	3.2	Transactional Communication Based on OPC UA Methods	9
	3.3	Alarm and Audit Trail Exchange Based on OPC UA Events	9
	3.4	Event Types Definitions	12
4	Pro	of of Concept	
	4.1	Plug Fest	
	4.2	Plug Fest Use Cases	
5	Оре	en Points for Consideration	17
6	Арр	endix	
5	Acr	onyms and Abbreviations	19
6	Refe	erences	20

Limitation of Liability

In no event shall ISPE or any of its affiliates, or the officers, directors, employees, members, or agents of each of them, or the authors, be liable for any damages of any kind, including without limitation any special, incidental, indirect, or consequential damages, whether or not advised of the possibility of such damages, and on any theory of liability whatsoever, arising out of or in connection with the use of this information.

© 2024 ISPE. All rights reserved.

All rights reserved. No part of this document may be reproduced or copied in any form or by any means – graphic, electronic, or mechanical, including photocopying, taping, or information storage and retrieval systems – without written permission of ISPE.

All trademarks used are acknowledged.

1 Introduction

In life science industries, GMP relevant alarms and audit trail events that occur during production must be reviewed as part of the batch release process. However, industrial standards lack the mechanisms and information model to support this critical part of the process in a way that can be adopted by equipment manufacturers and software suppliers.

This Concept Paper provides an overview of the typical landscape of life sciences systems along with challenges faced today when passing information related to events such as alarms and audit trails between systems and equipment. It describes new elements proposed for the OPC UA specification offered by this group that could be a step toward remediating these challenges. Without improvement, equipment vendors and their customers must expend additional effort to ensure compliance with regulations.

In this first release of this draft specification focused on events, "Alarms" and "Audit Trail" are the initial areas defined. To capture the life science industry specific requirements, the ISPE Pharma 4.0 Plug & Produce team reviewed work products from industry organizations such as BioPhorum [1, 2], NAMUR [3], and life science companies, and merged elements of those work products with what is already provisioned for in the OPC UA specification.

This document connects to the previous work done by the ISPE Pharma 4.0 Plug & Produce working group, described in "Connectivity between Shopfloor and Manufacturing Operations Management Systems with OPC UA - A Tangible Step Toward Plug & Produce." [4] This Concept Paper describes an approach for transactional communication between shopfloor and IT systems using the OPC UA standard and in particular "OPC UA Methods."

This current Concept Paper also refers to documents released by BioPhorum such as: "Plug-And-Play Audit Trail Requirements" [1] and "Stirred Tank Unit Interface Specification" [2].

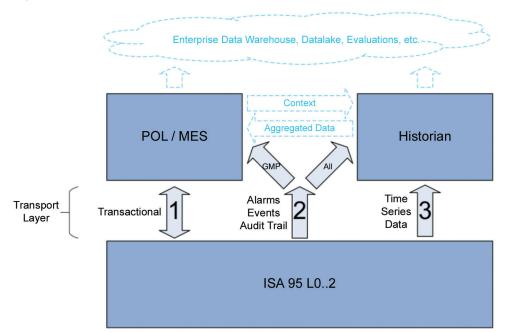
2 Data Integration between Shopfloor and IT Systems: Current Status

Before delving into the specifics of what is being proposed, it is useful to review the current state of technology, and how equipment vendors, system suppliers, and their customers must adapt to meet regulatory demands with existing technical limitations.

2.1 Typical Use Case: Integration between Production Equipment and an Electronic Batch Record or Historian

Communication between shopfloor and manufacturing IT systems can be divided into three communication channels, as shown in Figure 2.1 and further described in Sections 2.1.1 - 2.1.3.





2.1.1 Transactional Communication (Channel 1)

Communication between the Manufacturing Execution System (MES) and the shopfloor is characterized by the bidirectional and transactional communication of data sets. These are often planned and part of the programming/ recipe on both levels. Typically, all data exchanged is GMP relevant. The most common transactions to support some use cases are listed in the following paragraphs.

2.1.1.1 Batch/Lot Parameter Data Exchange

MES to Shopfloor: Sending of data at batch setup to prevent potential transcription errors.

Example: Product/Recipe: xx*, Batch: xx, Param1: xx, Param2: xx Param3: xx

*Assumes that equipment contains a validated recipe. Recipe selection and any variable data must be mapped to relevant tags.

2.1.1.2 In-Process Controls

Trigger the taking of a sample during production, controlling it, and recording In-Process Control (IPC) results.

Example: Checkweigher "spotcheck" can be triggered via OPC, which results in a number of weights being captured.

2.1.1.3 Batch Result

At the end of the batch, information has to be sent to MES providing the production result. This could be merely "OK," "Not OK," or more expansive based on requirements. It could include key results from equipment or historian.

2.1.2 Alarms, Events, Audit Trail (Channel 2)

2.1.2.1 Alarm and GMP Exceptions

Characterized by event driven, unplanned or only partially planned, and unidirectional communication, these typically include GMP and non-GMP alarms. An alarm can be considered as a stateful event as it can have different statuses (Alarm generated, Alarm is acknowledge by a user, Alarm cleared).

2.1.2.2 Audit Trail

Characterized by event driven, unplanned or only partially planned, and unidirectional communication, these typically include GMP-relevant events.

2.1.3 Time Series Data (Channel 3)

2.1.3.1 Process Values as Time Series

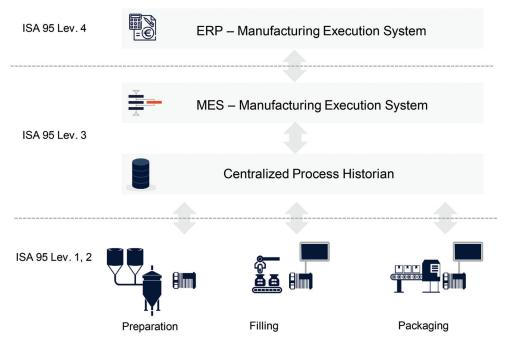
Typically, sensor or counter values are recorded at defined intervals into an historian or similar system specifically designed to work with larger data volumes of time/value data pairs. This can be GMP relevant, such as Critical Process Parameters (CPP), and non-GMP data, for example, data used for process optimization or as Key Performance Indicators (KPIs).

2.2 Classical Approaches

A classic approach for integrating data from machinery and production lines is the adoption of centralized process historian systems.

The historian stores data acquired from field devices, reading process variables (i.e., "Tags"). In addition, the historian can connect to the MES system via proprietary interfaces. This hierarchical approach, briefly illustrated in Figure 2.2, shows certain limitations.

Figure 2.2: ISA 95 Levels (Classic Hierarchical Integration)



By connecting to the machine PLC (Programmable Logic Controller) or SCADA (Supervisory Control and Data Acquisition), the historian is able to read process variables in real time. This solution is well suited for storing timeseries values (e.g., a temperature trend).

However, when it comes to collecting alarm signals, such as critical GMP exceptions, the matter becomes a little more complicated. First, the alarm condition generated in the machine must be recreated in the historian. However, the historian cannot understand the complete alarm lifecycle, for example, when the alarm was acknowledged at the machine level and by whom. This metadata is not normally available as process variables.

The issue becomes even more complex when dealing with audit trail messages. How can a "value change event" of a critical GMP parameter including any electronic signatures entered by operators be captured? As of today, there is no standardized approach to the integration of alarms and the audit trail that includes metadata required for data integrity compliance. Today, audit trail integration is mainly based on file import/export (CSV or XML files), possibly using a different customized approach from machine to machine, increasing integration costs and complexity for pharmaceutical companies.

Furthermore, like all IT systems, MES systems are not designed to exchange values in real time with SCADA and PLC. As stated, communication between the MES and shopfloor takes place in a *transactional* manner by exchanging messages in a specific moment. The handshake between "Tag-based communication" and transactional communication is one example of the limitations.

2.3 Some Examples of Modern Approaches

2.3.1 NAMUR MTP Concept

NAMUR [5], an international association of user companies in the process industry for automation technology, together with German association ZVEI [6], support a plug-and-play approach by defining a Module Type Package (MTP) concept (VDI/VDE/NAMUR 2658 [7]). The model allows for more flexibility when considering modular automation by enabling the quick assembly and disassembly of systems from different vendors in the architecture.

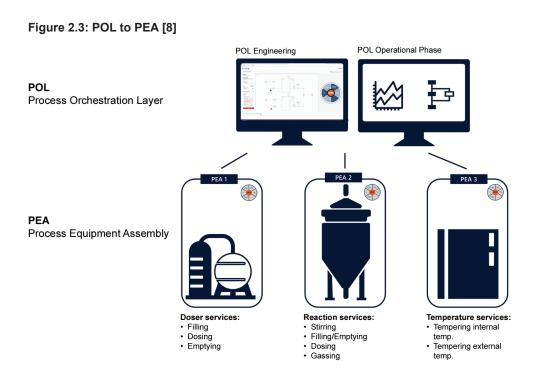
The basic requirement for consistent modularization in production is a uniform description of the information about the individual modules. Which data objects are present? Which services are to be executed?

"Requirements for Process orchestration of modular production plants" NE187 [3] provides details on the overall concept, which is summarized here.

According to MTP terminology, a module such as a bioreactor, a filter, or a skid is called a Process Equipment Assembly (PEA).

Each PEA presents its integration capabilities, such as the services it can offer (e.g., a reactor will offer a filling or stirring service), configuration parameters, alarms, and Human-Machine Interface (HMI) objects. All this information is described in an Automation Markup Language (AML) file.

All PEAs provide information in a standardized format independent from the control system they have, facilitating integration into a superordinate Process Orchestration Layer (POL), as seen in Figure 2.3.



The development of MTP continues and while it represents a very promising approach that will drive standardization in industry, the standard is incomplete for usage within the life science industry, particularly alarms, events, and audit trail management. Furthermore, vendors must adopt the use of OPC UA, and any new processes introduced may require certification.

2.3.2 Message-based Shopfloor Integration

Replacing tag-based exchanges of data with structured message-based communications simplifies the integration and support of MES/POL to Shopfloor system communications. This type of integration requires implementation of additional capabilities by the equipment vendor upfront, but enables earlier integration testing and business-readable messaging. For example, integration implemented via tag exchange requires specifications to define multiple data elements to be exchanged and how handshaking occurs, and these designs vary by vendor/equipment type. By comparison, a message-based protocol provides a business-readable structure that can provide for early integration and for ease of troubleshooting in the event there is a problem.

In 2019, a group of equipment vendors, software providers, and life science companies came together for a Hackathon to explore technological approaches of MES/POL to Shopfloor integration. The group explored a number of technologies including OPC UA, MTP, and vendor-specific offerings to realize the aspiration of "Plug and Produce."

Following the Hackathon, a team of ISPE members was formed to produce a Concept Paper largely based on learnings from the Hackathon titled "Connectivity between Shopfloor and Manufacturing Operations Management Systems with OPC UA – A Tangible Step Toward Plug & Produce," [4] as OPC UA methods was agreed to be the most sensible option to progress.

The message-based approaches support bidirectional communication, and have been implemented using technologies such as OPC UA Methods and Web Services. It supports transactional communication typically requested at the start of a batch or at the end of a batch. At the same time it supports exception handling throughout the batch. For example, a piece of shopfloor equipment can send to MES GMP-relevant alarms or exceptions in real time or at the end of batch.

For greenfield installations, implementation of a message-based communication approach can be a challenge to vendors whose current solutions are created on tag-based communications. In brownfield scenarios legacy equipment and protocols will introduce even more complex architectures.

3 Suggested ISPE Approach

3.1 Introduction to OPC Unified Architecture (OPC UA)

OPC UA [9] is an open and royalty free set of standards designed as a universal communication protocol. While there are numerous communication solutions available, OPC UA has key advantages:

- A state of the art security model (see OPC 10000-2) [10])
- A fault-tolerant communication protocol
- An information modeling framework that allows application developers to represent their data in a way that makes sense to them

OPC UA has a broad scope that delivers economies of scale for application developers. This means that a larger number of high-quality applications at a reasonable cost are available. When combined with semantic models such as PROFINET [11] (https://www.profinet.com/profinet-explained), OPC UA makes it easier for end users to access data via generic commercial applications.

The OPC UA model is scalable from small devices to Enterprise Resource Planning (ERP) systems. OPC UA *Servers* process information locally and then provide that data in a consistent format to any application requesting data, for example, ERP, MES, production management systems, maintenance systems, HMI, smartphones, or a standard browser. For a more complete overview see OPC-10000-1 [10].

As an open standard, OPC UA is based on standard internet technologies, such as TCP/IP, HTTP, and web sockets.

As an extensible standard, OPC UA provides a set of *Services* (see OPC-10000-1 [10]) and a basic information model framework. This framework provides an easy manner for creating and exposing vendor-defined information in a standard way. More importantly all OPC UA Clients are expected to be able to discover and use vendor-defined information. This means OPC UA users can benefit from the economies of scale that come with generic visualization and historian applications. This specification is an example of an OPC UA *Information Model* designed to meet the needs of developers and users.

3.2 Transactional Communication Based on OPC UA Methods

The ISPE Concept Paper "Connectivity between Shopfloor and Manufacturing Operations Management Systems with OPC UA – A Tangible Step Toward Plug & Produce" [4] proposes an approach for transactional communication based on OPC UA methods.

3.3 Alarm and Audit Trail Exchange Based on OPC UA Events

The OPC UA standard supports "Alarms" and "Events," also referred to as "Alarms" and "Conditions." OPC 10000-9 [10] However, there are gaps in the data these standards provide, in particular for life sciences companies. A common example is "Criticality," which defines whether or not a particular event could impact product quality, or have an environmental, health, or safety impact. Another example is the additional metadata required for audit trail entries where GxP regulations require these events to be attributed to a user.

The authors believe the support of "Alarms" and "Conditions" within the existing standard is a good starting point, and further recognize that the OPC standard provides several good mechanisms whereby the specification can be enhanced to support the requirements of life science companies.

Using this functionality available in OPC UA, there is no longer the need for a complex configuration of the higherlevel IT service to integrate alarms and audit trails. Simply subscribe to the alarm or event notification service provided in the OPC server of the machine. As soon as the event is generated, it will be automatically sent to the connected client with all the required metadata. In the case of an accidental disconnection, there is a "history read" method built into the OPC server through which any lost events can be recovered. As a consequence, it must be considered that the device integrating this functionality must have an event buffering system for a sufficient period of time to cover any communication interruptions.

To clearly describe where these data objects are applicable within a manufacturing system's landscape, it is useful to describe the different "levels" of equipment in terms the reader can identify with. In Figure 3.1, the physical plant model defined within NAMUR NE-187 [3] is presented.

Within this proposal for parameters to be added in support of life sciences, some aspects such as batch information or criticality may not be available in the lowest layers of this model. However, designs must consider that these aspects must be available at upper levels. As an example, a scale may pass an alarm, but whether that alarm is critical to the current product in production is unknown and therefore is set to "0-Unclassified." Without modification, the MES/POL must consider this alarm as "Critical."

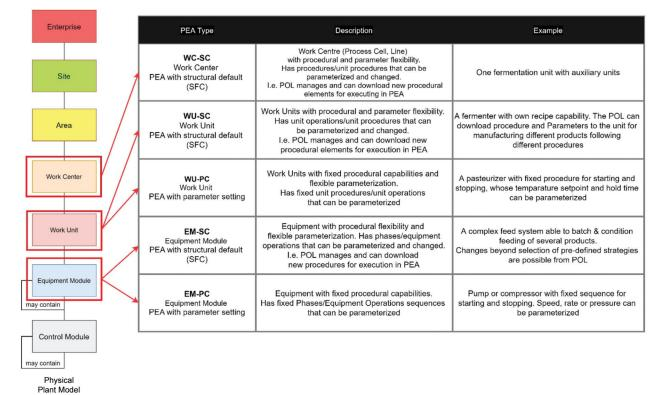


Figure 3.1: Definition of PEA Types [3]

3.3.1 Advantages of OPC UA Events and OPC UA Alarms and Conditions

OPC UA Events and OPC UA Alarms and Conditions offer these advantages:

- Subscribe to events
- History read (in case of communication loss)
- No import/export of files

- Online communication based on an industry standard
- Robust contextualized dataset exchange
- Atomic data delivery

3.3.2 Challenges of OPC UA Events and OPC UA Alarms and Conditions

The challenges presented by OPC UA Events and OPC UA Alarms and Conditions are:

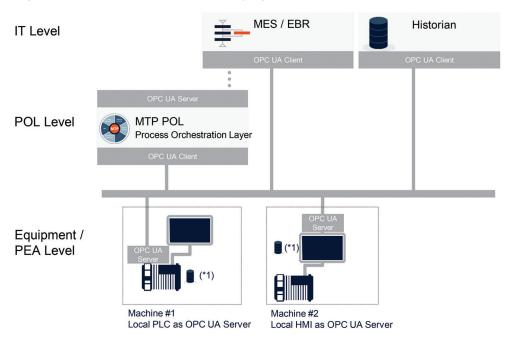
- To enhance reliability of communications OPC UA server should support History Read, therefore a local shortterm data buffer will be required
- Not all vendors (equipment and software) support Events

3.3.3 Example OPC UA Alarms and Conditions based Architecture

Figure 3.2 represents a high level architecture where a machine containing an OPC UA Server distributes alarms and events simultaneously to multiple clients. Some key points:

- POL, MES, and Historian receive Alarms and Audit Trail Events from equipment acting as OPC UA Clients.
- Each OPC Client subscribes to PharmaAlarmType (described in Section 3.4.1) and PharmaAuditTrailEvent (described in Section 3.4.2) event notifiers, or can retrieve all events via a History Read Request
- Machines must support OPC UA Alarm and Condition. Alarms and AuditTrail events are sent by the *PharmaAlarmType* and *PharmaAuditTrailEventType* event notifiers respectively.
- PLC or local SCADA "must" have a local event short-term buffer supporting "History Read" to prevent the loss of data in the event of a disconnect.

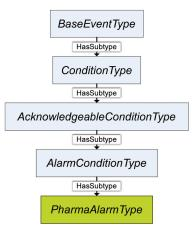
Figure 3.2: Example Architecture Employing OPC UA Alarm and Conditions



3.4 Event Types Definitions

3.4.1 PharmaAlarmType

Figure 3.3: PharmaAlarmType within OPC UA Event Type Hierarchy



PharmaAlarmType is derived from *AlarmConditionType* defined in OPC-10000-9 [10]. Refer to that specification regarding the specifics as to when an event is fired when alarm state changes occur. *PharmaAlarmType* is formally defined in Table 3.1. For a complete list of attributes, including those inherited from the base type, see Table 6.2.

Attribute	Value									
BrowseName	PharmaAlarmT	PharmaAlarmType								
References	NodeClass	BrowseName	DataType	TypeDefinition	ModelingRule					
Subtype of AlarmCo	onditionType defir	ied in OPC-10000-9 [10].								
HasProperty	Variable	AlarmCategory	AlarmCategory	PropertyType	Mandatory					
HasProperty	Variable	AlarmId	String	PropertyType	Mandatory					
HasProperty	Variable	BatchInformation	BatchInformation	PropertyType	Optional					
HasProperty	Variable	Criticality	Criticality	PropertyType	Mandatory					
HasProperty	Variable	Entity	String	PropertyType	Mandatory					
HasProperty	Variable	EquipmentId	String	PropertyType	Mandatory					
HasProperty	Variable	Location	String	PropertyType	Optional					
HasProperty	Variable	MessageDefaultLanguage	String	PropertyType	Optional					
HasProperty	Variable	Operator	String	PropertyType	Mandatory					
HasProperty	Variable	OperatorName	String	PropertyType	Optional					

Table 3.1: *PharmaAlarmType* Definition

AlarmCategory defines the category of this alarm. See Section 3.4.4 for the definition of the AlarmCategory data type.

AlarmId is an equipment-specific identifier of the alarm. It is assumed that this identifier is documented in the documentation of the equipment.

BatchInformation provides batch context for this alarm. See Section 3.4.5 for the definition of the *BatchInformation* data type.

Criticality defines the criticality of this alarm. See Section 3.4.3 for the definition of the Criticality data type.

Entity is the object that is the source of the alarm.

EquipmentId is a unique identifier, identifying the equipment within a corporation owning or using the machine or within a site.

Location describes the physical location of the equipment as equipment can be mobile.

MessageDefaultLanguage contains the Message from the BaseEventType translated into the default language.

Operator is the unique identifier of the operator acting on the alarm. In some cases, this could be a "system" identifier.

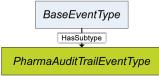
OperatorName name of the operator acting on the alarm.

Note that basic information such as timestamps are defined in BaseEventType (defined in OPC-10000-5 [10]).

The *BaseEventType* defines a variable "Severity" of type UINT16 with a range of 1-1000. Not every system vendor uses this range to depict their severity. This type assumes that a mapping of each system's native severity range is done to the OPC UA standard range. For the purpose of this alarm type it is suggested that severities are distributed across the scale as depicted in Section 6.4.2 of OPC 10000-5: UA Part 5: Information Model [10].

3.4.2 PharmaAuditTrailEventType





PharmaAuditTrailEventType is derived from *BaseEventType* (defined in OPC-10000-5 [10]). A *PharmaAuditTrailEvent* is fired whenever an action relevant to the audit trail occurs. *PharmaAuditTrailEventType* is formally defined in Table 3.2. For a complete list of attributes, including those inherited from the base type, see Table 6.1.

Table 3.2:	PharmaAuditT	railEventType	Definition
------------	--------------	---------------	------------

Attribute	Value	Value								
BrowseName	PharmaAuditT	PharmaAuditTrailEventType								
References	NodeClass	NodeClass BrowseName DataType TypeDefinition								
Subtype of BaseEventType defined in OPC-10000-1 [10].										
HasProperty	HasProperty Variable Action			PropertyType	Mandatory					
HasProperty	Variable	Agent	String	PropertyType	Optional					
HasProperty	Variable	BatchInformation	BatchInformation	PropertyType	Optional					
HasProperty	Variable	Criticality	Criticality	PropertyType	Mandatory					
HasProperty	Variable	Entity	String	PropertyType	Optional					
HasProperty	Variable	EntityClass	String	PropertyType	Optional					
HasProperty	Variable	EquipmentId	String	PropertyType	Optional					
HasProperty	Variable	Location	String	PropertyType	Optional					
HasProperty	Variable	MessageDefaultLanguage	String	PropertyType	Optional					
HasProperty	Variable	NewValue	BaseDataType	PropertyType	Optional					

Attribute	Value									
BrowseName	PharmaAuditTr	PharmaAuditTrailEventType								
References	NodeClass	NodeClass BrowseName DataType TypeDefinition Modeling								
Subtype of BaseEventType defined in OPC-10000-1 [10].										
HasProperty	Variable	OldValue	BaseDataType	PropertyType	Optional					
HasProperty	Variable	Operator	String	PropertyType	Mandatory					
HasProperty	Variable	OperatorName	String	PropertyType	Optional					
HasProperty	Variable	Reason	String	PropertyType	Optional					
HasProperty	Variable	UnitOfMeasure	String	PropertyType	Optional					

Table 3.2: PharmaAuditTrailEventType Definition (continued)

Action describes the type of event that has occurred from the Action enumeration

Agent describes the source of the event (e.g. user, system generated)

BatchInformation provides an optional batch context for this audit trail event. See Section 3.4.5 for the definition of the *BatchInformation* data type.

Criticality defines the criticality of this audit trail event. See Section 3.4.3 for the definition of the Criticality data type.

Entity describes the object relevant to this audit trail event.

EntityClass describes the type of object relevant to this audit trail event (e.g., setpoint, security rights).

EquipmentId is a unique identifier, identifying the equipment within a corporation owning or using the machine or within a site.

Location describes the physical location of the equipment as equipment can be mobile.

MessageDefaultLanguage contains the Message from the BaseEventType translated into the default language.

NewValue contains the current value of the entity.

OldValue contains the value of the entity prior to the event that triggered this audit trail event.

Operator contains the unique identifier of the operator triggering the event.

OperatorName contains the name of the operator triggering the event.

Reason contains the operator entered reason given for the action causing the audit trail event.

The *BaseEventType* defines a variable "Severity" of type UINT16 with a range of 1-1000. Not every system vendor uses this range to depict their severity. This type assumes a mapping of each system's native severity range is done to the OPC UA standard range. For the purposes of this alarm type it is suggested that severities are distributed across the scale as depicted in Section 6.4.2 of OPC 10000-5: UA Part 5: Information Model.DataTypes [10].

3.4.3 Criticality

Criticality is an enumeration type that is used to classify events. Its values are defined in Table 3.3.

Table 3.3: Criticality Enumeration Values

Value	EnumString	Description
0	Unclassified	This event is not classified as any of the other available options
1-10	GxP_[n]	This event is GxP (Good (Manufacturing, Laboratory) Practice) relevant
11-20	EHS_[n]	This event is EHS (Environmental Health and Safety)
21-30	User_[n]	This event is related to a user defined criticality

3.4.4 AlarmCategory

AlarmCategory is an enumeration type that contains information regarding the importance of an alarm. It is primarily used to indicate if and how quickly an action must be taken because of the alarm occurring. Its values are defined in Table 3.4.

Table 3.4: AlarmCategory Enumeration Values

Value	EnumString	Description		
0	Info	Informational		
1	Warning	Process is approaching a critical status		
2	Alarm	Process is in a critical status		
3	Fault	A failure has occurred		

3.4.5 BatchInformation

BatchInformation is a structure type that contains information regarding the batch of product being produced. It is primarily used to provide a relationship between the event and the stage of production.

DisplayName	DataType	Description		
BatchID	String	Identifier for the batch being produced at the time of event		
Phase	String	Phase of operation at the time of event		
Step	String	Step of operation at the time of event		
Operation	String	Operation at the time of event		
UnitProcedure	String	Unit procedure in progress at the time of event		
ProductionOrder	String	Production order being executed at the time of event		

Table 3.5: BatchInformation Attributes

3.4.6 Action

Action is an enumeration type that classifies the type of action that has necessitated an audit trail entry.

Value	EnumString	Description	
0	ChangeRequest	Change is requested, additional approval required	
1	ChangeApproval	Change is approved, additional approval required	
2	ChangeRejection	Rejection Requested change rejected	
3	ChangeCommitted	Change committed	
4	SecurityLog	User login, etc.	
5	ConfigChange	General configuration change	

Recipe change

Table 3.6: Action Enumeration Values

4 Proof of Concept

RecipeChange

ProcessStatus

4.1 Plug Fest

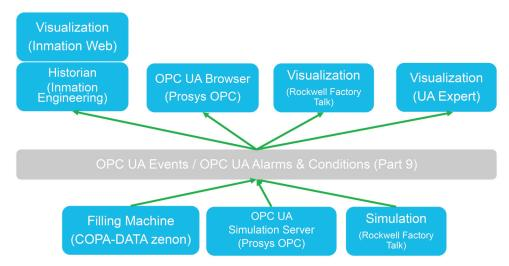
6

7

To demonstrate the benefits and interoperability provided when employing the proposed standard model for Alarms and Events, a "Plug Fest" was conducted in October 2023. A virtual server hosted by an ISPE member company was used to host OPC UA Server and Client components of five software and automation vendors. A simulated filling machine SCADA/HMI was used as an OPC UA server to facilitate the demonstration of three primary use cases.

Message text describes detail (ex: Batch Start, Operation Start, etc..)

Figure 4.1: Plug Fest Architecture



4.2 Plug Fest Use Cases

Three primary feature tests were carried out as part of the Plug Fest.

- Feature Test 1 OPC UA Client: Subscribe to Events of PharmaAuditTrailEventType (stateless event)
 - Audit trails are generated while systems are online
 - Resulting audit trail entries can be visualized by multiple clients

- Feature Test 2 OPC UA Client: Subscribe to Events of *PharmaAlarmType* (stateful event) + Method: Alarm Acknowledge
 - Alarms are generated while systems are online
 - Resulting alarms and their statuses can be visualized by multiple clients, and can be acknowledged/ confirmed
- Feature Test 3 OPC UA Client: HistoryRead of PharmaAuditTrailEventType and PharmaAlarmType
 - Audit trails and alarms are generated while OPC UA clients systems are offline/disconnected
 - After systems are brought back online the resulting audit trail entries and alarms are visualized to demonstrate "history read" capability

Video evidence of the successful Plug Fest was captured and shared.

5 Open Points for Consideration

While a lot of consideration and collaboration has gone into the proposed standard, it is recognized that it may evolve before becoming part of an official standard. Here are some points that may require additional consideration:

- How to group audit trail entries related to a common entity, for example, a setpoint change that requires verification.
- Enumeration lists may be incomplete or require additional consideration.
- How best to integrate equipment that does not support the latest OPC UA features. These could be brownfield examples, or even simple equipment in a greenfield site.
- Use of events and structured data types in OPC UA is relatively new/untested, so uncovering issues with client and/or server software is to be expected.

6 Appendix

Tables 6.1 and 6.2 are views of proposed data types including inherited attributes. The shaded portions are part of the existing OPC UA OPC-10000-9 [10].

Туре	References	NodeClass	BrowseName	DataType	TypeDefinition	ModelingRule
BaseEventType	HasProperty	Variable	EventID	ByteString	PropertyType	Mandatory
BaseEventType	HasProperty	Variable	EventType	Nodeld	PropertyType	Mandatory
BaseEventType	HasProperty	Variable	SourceNode	Nodeld	PropertyType	Mandatory
BaseEventType	HasProperty	Variable	SourceName	String	PropertyType	Mandatory
BaseEventType	HasProperty	Variable	Time	UtcTime	PropertyType	Mandatory
BaseEventType	HasProperty	Variable	ReceiveTime	UtcTime	PropertyType	Mandatory
BaseEventType	HasProperty	Variable	LocalTime	TimeZoneDataType	PropertyType	Optional
BaseEventType	HasProperty	Variable	Message	LocalizedText	PropertyType	Mandatory
BaseEventType	HasProperty	Variable	Severity	UInt16	PropertyType	Mandatory
PharmaAuditTrailEventType	HasProperty	Variable	Action	String	PropertyType	Mandatory
PharmaAuditTrailEventType	HasProperty	Variable	Agent	String	PropertyType	Optional
PharmaAuditTrailEventType	HasProperty	Variable	BatchInformation	BatchInformationDataType	PropertyType	Optional
PharmaAuditTrailEventType	HasProperty	Variable	Criticality	CriticalityEnumeration	PropertyType	Mandatory
PharmaAuditTrailEventType	HasProperty	Variable	Entity	String	PropertyType	Optional
PharmaAuditTrailEventType	HasProperty	Variable	EntityClass	String	PropertyType	Optional
PharmaAuditTrailEventType	HasProperty	Variable	EquipmentId	String	PropertyType	Optional
PharmaAuditTrailEventType	HasProperty	Variable	Location	String	PropertyType	Optional
PharmaAuditTrailEventType	HasProperty	Variable	MessageDefaultLanguage	String	PropertyType	Optional
PharmaAuditTrailEventType	HasProperty	Variable	NewValue	BaseDataType	PropertyType	Optional
PharmaAuditTrailEventType	HasProperty	Variable	OldValue	BaseDataType	PropertyType	Optional
PharmaAuditTrailEventType	HasProperty	Variable	Operator	String	PropertyType	Mandatory
PharmaAuditTrailEventType	HasProperty	Variable	OperatorName	String	PropertyType	Optional
PharmaAuditTrailEventType	HasProperty	Variable	Reason	String	PropertyType	Optional
PharmaAuditTrailEventType	HasProperty	Variable	UnitOfMeasure	String	PropertyType	Optional

Table 6.1: PharmaAuditTrailEventType – Including Inherited Attributes

Table 6.2: PharmaAlarmType – Including Inherited Attributes

Туре	References	NodeClass	BrowseName	DataType	TypeDefinition	ModelingRule
BaseEventType	HasProperty	Variable	EventID	ByteString	PropertyType	Mandatory
BaseEventType	HasProperty	Variable	EventType	Nodeld	PropertyType	Mandatory
BaseEventType	HasProperty	Variable	SourceNode	Nodeld	PropertyType	Mandatory
BaseEventType	HasProperty	Variable	SourceName	String	PropertyType	Mandatory
BaseEventType	HasProperty	Variable	Time	UtcTime	PropertyType	Mandatory
BaseEventType	HasProperty	Variable	ReceiveTime	UtcTime	PropertyType	Mandatory
BaseEventType	HasProperty	Variable	LocalTime	TimeZoneDataType	PropertyType	Optional
BaseEventType	HasProperty	Variable	Message	LocalizedText	PropertyType	Mandatory
BaseEventType	HasProperty	Variable	Severity	UInt16	PropertyType	Mandatory
BaseEventType	HasProperty	Variable	EventID	ByteString	PropertyType	Mandatory
BaseEventType	HasProperty	Variable	EventType	Nodeld	PropertyType	Mandatory
BaseEventType	HasProperty	Variable	SourceNode	Nodeld	PropertyType	Mandatory
BaseEventType	HasProperty	Variable	EventID	ByteString	PropertyType	Mandatory
BaseEventType	HasProperty	Variable	EventType	Nodeld	PropertyType	Mandatory
BaseEventType	HasProperty	Variable	SourceNode	Nodeld	PropertyType	Mandatory
BaseEventType	HasProperty	Variable	SourceName	String	PropertyType	Mandatory
BaseEventType	HasProperty	Variable	Time	UtcTime	PropertyType	Mandatory
ConditionType	HasProperty	Variable	ConditionClassId	Nodeld	PropertyType	Mandatory
ConditionType	HasProperty	Variable	ConditionClassName	LocalizedText	PropertyType	Mandatory
ConditionType	HasProperty	Variable	ConditionName	String	PropertyType	Mandatory
ConditionType	HasProperty	Variable	Branchld	Nodeld	PropertyType	Mandatory
ConditionType	HasProperty	Variable	Retain	Boolean	PropertyType	Mandatory
ConditionType	HasComponent	Variable	EnabledState	LocalizedText	TwoStateVariableType	Mandatory
ConditionType	HasComponent	Variable	Quality	StatusCode	ConditionVariableType	Mandatory

Туре	References	NodeClass	BrowseName	DataType	TypeDefinition	ModelingRule
ConditionType	HasComponent	Variable	LastSeverity	UInt16	ConditionVariableType	Mandatory
ConditionType	HasComponent	Variable	Comment	LocalizedText	ConditionVariableType	Mandatory
ConditionType	HasProperty	Variable	ClientUserId	String	PropertyType	Mandatory
AcknowledgeableConditionType	HasComponent	Variable	AckedState	LocalizedText	TwoStateVariableType	Mandatory
AcknowledgeableConditionType	HasComponent	Variable	ConfirmedState	LocalizedText	TwoStateVariableType	Optional
AlarmConditionType	HasComponent	Variable	ActiveState	LocalizedText	TwoStateVariableType	Mandatory
AlarmConditionType	HasProperty	Variable	InputNode	Nodeld	PropertyType	Mandatory
AlarmConditionType	HasComponent	Variable	SuppressedState	LocalizedText	TwoStateVariableType	Optional
AlarmConditionType	HasComponent	Object	ShelvingState		ShelvedStateMachineType	Optional
AlarmConditionType	HasProperty	Variable	SuppressedOrShelved	Boolean	PropertyType	Mandatory
AlarmConditionType	HasProperty	Variable	MaxTimeShelved	Duration	TwoStateVariableType	Mandatory
PharmaAlarmType	HasProperty	Variable	AlarmCategory	AlarmCategory	PropertyType	Mandatory
PharmaAlarmType	HasProperty	Variable	AlarmId	String	PropertyType	Mandatory
PharmaAlarmType	HasProperty	Variable	BatchInformation	BatchInformationDataType	PropertyType	Optional
PharmaAlarmType	HasProperty	Variable	Criticality	CriticalityEnumeration	PropertyType	Mandatory
PharmaAlarmType	HasProperty	Variable	Entity	String	PropertyType	Mandatory
PharmaAlarmType	HasProperty	Variable	EquipmentId	String	PropertyType	Mandatory
PharmaAlarmType	HasProperty	Variable	Location	String	PropertyType	Optional
PharmaAlarmType	HasProperty	Variable	MessageDefaultLanguage	String	PropertyType	Optional

Table 6.2: PharmaAlarmType – Including Inherited Attributes (continued)

7 Acronyms and Abbreviations

AML	Automation Markup Language
CPP	Critical Process Parameters
CSV	Comma Separated Values
EBR	Electronic Batch Record
EHS	Environmental Health and Safety
ERP	Enterprise Resource Planning
GMP	Good Manufacturing Practice
GxP	Good "x" Practice
НМІ	Human-Machine Interface
IPC	In-Process Control
т	Information Technology
KPI	Key Performance Indicators
MES	Manufacturing Execution System
MTP	Modular Type Package
OPC	Open Platform Communications
от	Operational Technology
PEA	Process Equipment Assembly
PLC	Programmable Logic Controller
POL	Process Orchestration Layer
SCADA	Supervisory Control and Data Acquisition

8 References

- 1. BioPhorum, Tapscott, D., Connor, J., Bischoff, G., Tung, E., Gerling, L. J., Manderscheid U., Plug-And-Play Audit Trail Requirements (2021), https://doi.org/10.46220/2021TR004.
- BioPhorum, Polley, R., Miller, S., Stirred Tank Unit Interface Specification (2021), https://doi.org/ 10.46220/2021TR001.
- 3. NAMUR NE187 Requirements for Process orchestration of modular production plants, NAMUR, February 2023, https://www.namur.net/en/recommendations-and-worksheets/current-nena.html.
- "Connectivity between Shopfloor & Manufacturing Operations Management Systems with OPC UA A Tangible Step Toward Plug & Produce," ISPE Concept Paper, April 2021, International Society for Pharmaceutical Engineering (ISPE), www.ispe.org.
- 5. NAMUR, "User Association of Automation Technology in Process Industries," https://www.namur.net/en/index.html.
- 6. ZVEI, German Electro and Digital Industry Association, https://www.zvei.org/en/.
- VDI/VDE/NAMUR 2658 Blatt 1, Automation engineering of modular systems in the process industry General concept and interfaces, Engl. VDI/VDE-Gesellschaft Mess- und Automatisierungstechnik, October 2019, https:// www.vdi.de/en/home/vdi-standards/details/vdivdenamur-2658-blatt-1-automation-engineering-of-modularsystems-in-the-process-industry-general-concept-and-interfaces.
- 8. *ISPE Baseline[®] Pharmaceutical Engineering Guide, Volume 8 Pharma 4.0™,* International Society for Pharmaceutical Engineering (ISPE), First Edition, December 2023, www.ispe.org.
- 9. OPC Foundation, https://opcfoundation.org/about/opc-technologies/opc-ua/.
- 10. OPC UA Specifications, https://opcfoundation.org/developer-tools/documents/?type=Specification.
- 11. PROFINET, https://www.profinet.com/profinet-explained.



3001 N. Rocky Point Dr. E., Suite 200-242, Tampa, Florida 33607 USA Tel: +1-813-960-2105, Fax: +1-813-264-2816

www.ISPE.org